




Company History

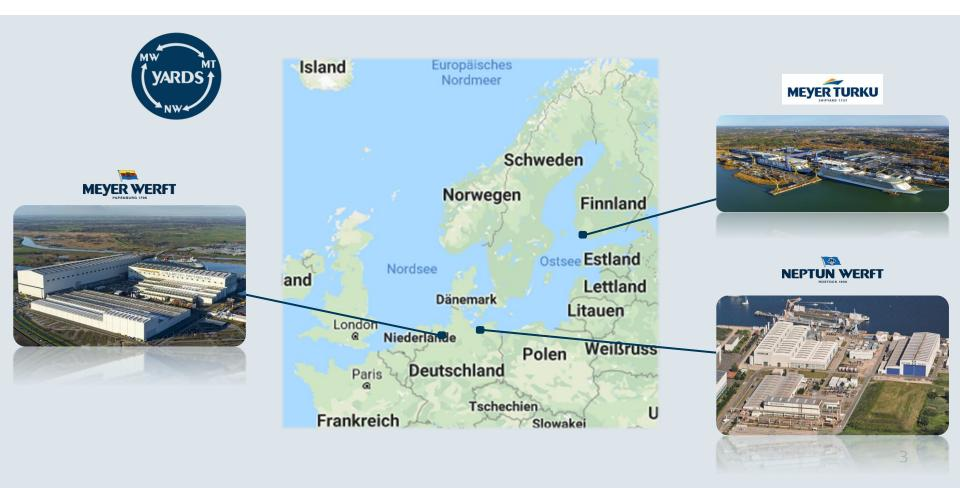


- Founded 1795 in Papenburg
- Family owned in the 7. Generation



Locations





Facts and Data



Meyer Werft Papenburg

3500 employees

Main products Cruise vessel

Covered Building dock: 504m x 125m x 75m Covered Building dock: 370m x 102m x 60m

Crane capacity: 800 t



Meyer Turku

2000 employees

Main products Cruise vessel

Building dock: 365 m x 80 m

Crane capacity: 1.200 t

Since 2014 Part of the MEYER group



Neptun Werft

650 employees

Main products Floating Engine room units

river cruise vessel

Production hall: 180 x 43 m

Lifting Pontoon: 150 m x 55 m

Crane capacity: 300 t

Since 1997 part of the MEYER group



Product Portfolio



















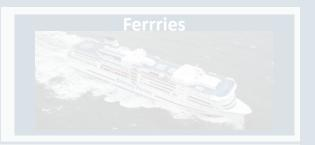


Product Portfolio today

















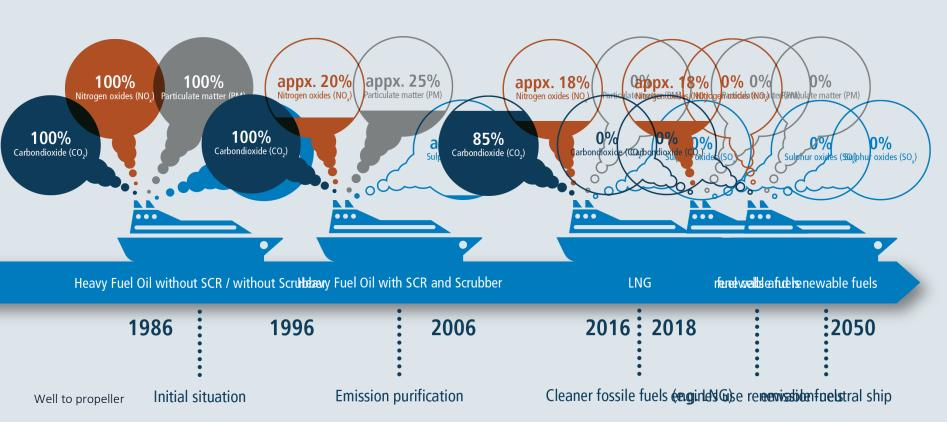






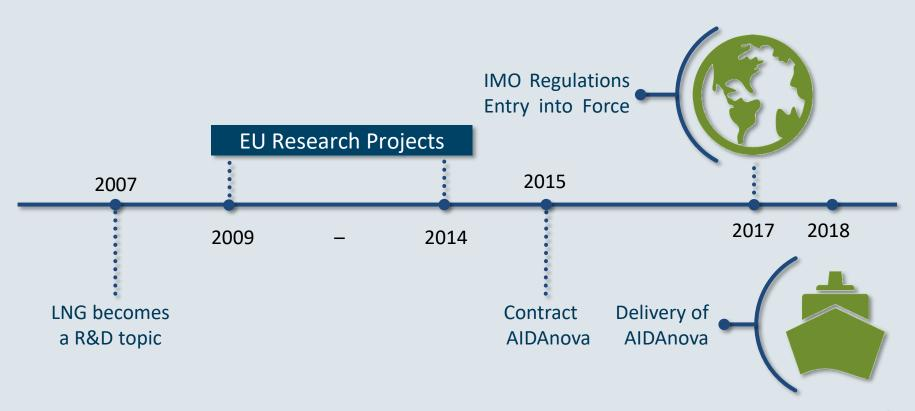
EMISSION PURIFICATION - DEVELOPMENT






LNG Timeline





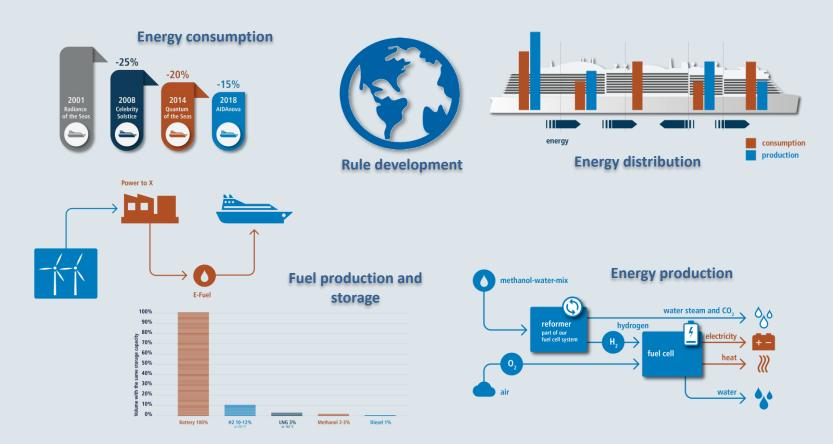
Way forward





Way forward





Horizon Europe Zero-emission waterborne transport (candidate) coprogrammed partnership

Horizon Europe	EU R&I Framework Program 2021-2027
Zero-emission	Aiming to eliminate GHG, and harmful air and water pollution
waterborne transport	Covering inland and maritime transport
Included on the list of candidat Horizon Europe partnerships	
r co-programmed	Jointly programmed by the industry, implemented by Horizon Europe Work Program (published calls), approved by Program Committee (comitology)
Partnership	MoU between industry and the Commission



